
Phonics & Sight Word Games

Plus Discussion Questions



This PDF contains the sight word game for *Pat, Cat, and Rat* from the We Read Phonics series. It is provided to make it easier for parents and teachers to create the materials suggested in the book. Just print the pages (on heavy paper or card stock, if possible), then follow the instructions for the game. You will need scissors to cut out word cards. If a game from the book is not included here, there are no printed materials needed for the game. After playing, store the instructions and game pieces in a zip-lock bag for another time.

Talking about the book with your child can be very helpful to support reading comprehension. Following the game pages is a page with suggested questions that can be helpful to ask your child both before and after reading the story.

If you have any suggestions for improving these materials, please let us know by e-mailing us at customerservice@webothread.com.

Text Copyright © 2010 by Treasure Bay, Inc.
Illustrations Copyright © 2010 by Meredith Johnson
Reading Consultants: Bruce Johnson, M.Ed., and Dorothy Taguchi, Ph.D.
We Read Phonics™ is a trademark of Treasure Bay, Inc.
Published by: Treasure Bay, Inc., P.O. Box 119, Novato, CA 94948 USA

www.TreasureBayBooks.com






After printing this game, cut out the cards on the solid lines. Note that you will have two cards for each word.

- 1 Using one set of cards, ask your child to repeat each word after you. Shuffle both decks of cards together, and place them face down on a flat surface.
- 2 The first player turns over one card and says the word, then turns over a second card and says the word. If the cards match, the player takes those cards and continues to play. If they don't match, both cards are turned over, and it's the next player's turn.

Keep the cards. You can make more cards with other We Read Phonics books and combine the cards for even bigger games!



where

where

down

down



Memory


he	he
see	see
my	my
put	put



be	be
there	there
good	good

Memory

Discussion Questions



Talking about a book, both before and after reading, can be very helpful to support reading comprehension. Here are some suggestions for questions you might want to ask about this book. If your child gives a one-word answer to a question, ask for more details. You can also ask your own questions about the story or topic. Try to ask questions that require more than a one-word answer. But most important, try to have fun discussing the book!

BEFORE READING

- 1. Take a look at the cover. What do you think the three characters are doing?
- 2. Look at the pictures in the book. What do you think the cat wants?
- 3. Look at the pictures in the book. What does it look like the rat is doing?

AFTER READING

- 1. What is this story about?
- 2. How do you think Pat feels about Tim and Dan?
- 3. What is your favorite part of this story? Why?