







Level: B

Word Count: **64** 

Science

Skills You Can Teach

Sight Word Vocabulary

at look is the

Concept Word Vocabulary

bird frog duck spider fish squirrel

#### **Phonics**

 Words with the letter b (bird, boy)

Comprehension

- Draw conclusions
- Make connections

# How to Read This Book with Children



- Read the title of the book aloud.

  Ask: What do you think this book will be about?
- Talk about the pictures on each page.
- 3. Ask children to point to one or two words they know.
- Read the first page to children.
  Encourage them to read along.
- Ask children to read the rest of the book aloud.
- Support children if they have trouble reading a word by using some of these prompts:
  - Look at the first letter. Get your mouth ready to say it.
  - Look at the picture. What is happening?
  - What word makes sense here?
- 7. Reread the book aloud together and talk about it.
- Build language and comprehension by using the ideas at the back of the book.

Newmark Learning, LLC • 629 Fifth Avenue • Pelham, NY • 10803

#### Credits:


Author: Caroline Hutchinson
Photo Editors: Doug Schneider and Diane French

Art Director: Laurie Berger Production: Kosta Triantafillis

©2011 Newmark Learning, LLC. All rights reserved. No part of this publication may be reproduced or transmitted in any form or by any means, electronic or mechanical, including photocopy, recording, or any information storage or retrieval system, without permission in writing from the publisher.

LEXILE® is a trademark of MetaMetrics, Inc., and is registered in the United States and abroad.

Printed in Guangzhou, China. 4401/xxxx/xx-xx-xx ISBN: 978-1-60719-026-4


















Look at the boy. The boy is fishing.



## **Build Language & Comprehension**

### Talk About...

Drawing
Conclusions
What can you
conclude
about life at
the pond?



#### **Make Connections**

Which animals in the book have you seen before?
What were they doing?



#### **Draw and Write**

Draw a picture of your favorite animal. Write about your picture.

You can start with:

Look at the \_\_\_\_\_.







**Each Rising Reader is** carefully leveled to support beginning readers. All children develop reading skills at their own pace. The grade level assigned to each letter level on this chart will not apply to all children.




### What Lives at the Pond?

What kinds of animals live at a pond? Learn about this amazing habitat.



## Science Books

























**NL0026** 

