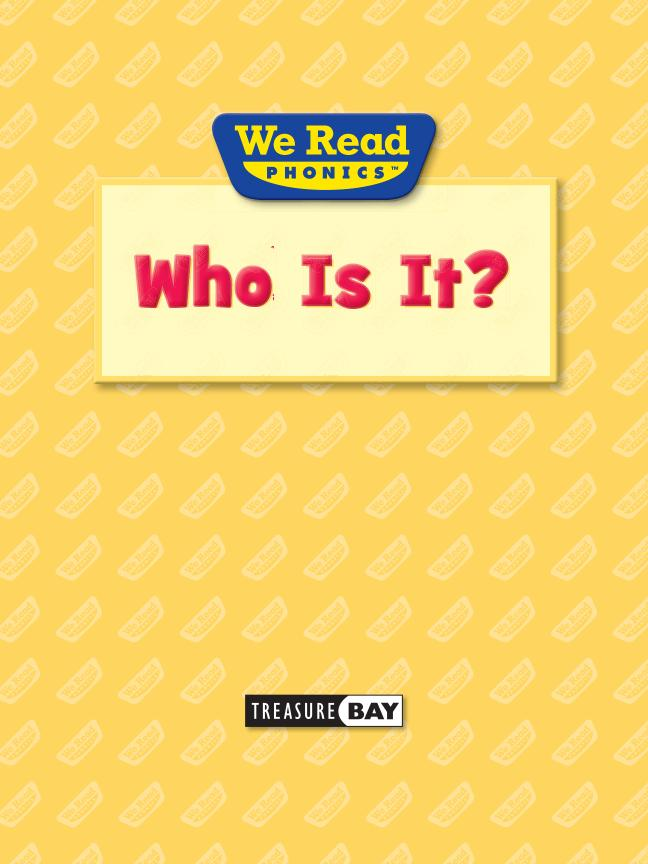
Sample of Cover and Selected Pages

The following sample material is for preview purposes only.

Printing or copying is not allowed without approval of Treasure Bay, Inc.





Parent's Introduction

Welcome to **We Read Phonics!** This series is designed to help you assist your child in reading. Each book includes a story, as well as some simple word games to play with your child. The games focus on the phonics skills and sight words your child will use in reading the story.

Here are some recommendations for using this book with your child:

1 Word Play

There are word games both before and after the story. Make these games fun and playful. If your child becomes bored or frustrated, play a different game or take a break.



Phonics is a method of sounding out words by blending together letter sounds. However, not all words can be "sounded out." **Sight words** are frequently used words that usually cannot be sounded out.

2 Read the Story

After some word play, read the story aloud to your child—or read the story together, by reading aloud at the same time or by taking turns. As you and your child read, move your finger under the words.

Next, have your child read the entire story to you while you follow along with your finger under the words. If there is some difficulty with a word, either help your child to sound it out or wait about five seconds and then say the word.

3 Discuss and Read Again

After reading the story, talk about it with your child. Ask questions like, "What happened in the story?" and "What was the best part?" It will be helpful for your child to read this story to you several times. Another great way for your child to practice is by reading the book to a younger sibling, a pet, or even a stuffed animal!



"u" (as in *get, hot,* and *bug*). All consonants except "q" are used at this level. Special sounds include "ck" (as in *lock*), "wh" (as in *when*), "ar" (as in *car*), and "s" as the "z" sound (as in *bugs*).

Who Is It?

A We Read Phonics™ Book Level 2 Guilded Reading Level: B

Text Copyright © 2025 by Treasure Bay, Inc.

Reading Consultants: Bruce Johnson, M.Ed., and Dorothy Taguchi, Ph.D.

We Read Phonics $^{\text{\tiny{TM}}}$ is a trademark of Treasure Bay, Inc.

All rights reserved.

Published by Treasure Bay, Inc. PO Box 519 Roseville, CA 95661 USA

Printed in China

Library of Congress Catalog Card Number: 2024911318

ISBN: 978-1-60115-460-6

Visit us online at WeReadPhonics.com

PR-11-24






By Leslie McGuire

Sight Word Game

Picture Rhyming

This is a fun way to preview some of the words in the story.



- 1 Explain to your child that these words sound the same at the end: cat, bat, hat, mat, pat, rat, sat, and vat.
- 2 Turn to page 6. Say: "I see something that rhymes with the word bat. What is it?" Answer: "cat."
- 3 Continue with these prompts. Give extra hints if needed. Page 8. "I see something that rhymes with the word box." Answer: "fox."

Page 10. "I see something that rhymes with the word brick."

Answer: "chick."

Page 11. "I see something that rhymes with the word log."

Answer: "frog."

Page 14, "I see something that rhymes with the word luck."

Answer: "duck."

Page 16. "I see something that rhymes with the word big."

Answer: "pig."

Page 20. "I see something that rhymes with the word hat."

Answer: "rat."

Page 24. "I see something that rhymes with word hug."

Answer: "bug."

4 Feel free to preview other words by giving new prompts and extra hints as needed.

Sight Word Game

Go Fish

Play this game to practice sight words used in the story.



Materials:

Option 1—Fast and Easy: To print free game materials, go online to WeReadPhonics.com and click "View & Print: Game Materials." Then, click on the title for this book.

Option 2—Make Your Own: You'll need 18 index cards and a marker. Write each word listed on the right on two cards. You will now have two sets of cards.

- 1 Using one set of cards, ask your child to repeat each word after you. Shuffle both decks of cards together, and deal three cards to each player. Put the remaining cards face down in a pile.
- Player 1 asks player 2 for a particular word. If player 2 has the word card, then he passes it to player 1. If player 2 does not have the word card, then he says, "Go fish," and player 1 takes a card from the pile. Player 2 takes a turn.
- 3 When a player has two cards with the same word, he puts those cards down on the table and says the word out loud. The player with the most matches wins.
- 4 Keep the cards and combine them with other sight word cards you make. Use them all to play this game or play sight word games featured in other We Read Phonics books.

big

you

in

on

she


this

what


who

yes

3



Who is it?



Can you tell?



It is a big cat!



Is this a dog?



No! It is a fox!



What is in the egg?